

YARDI MATRIX AFFORDABLE HOUSING

Product Overview

With Yardi Matrix Affordable Housing, accessing essential data for fully affordable multifamily investments has never been easier. Say goodbye to time-consuming research and limited availability of records – our comprehensive platform provides the insights you need when you need them.

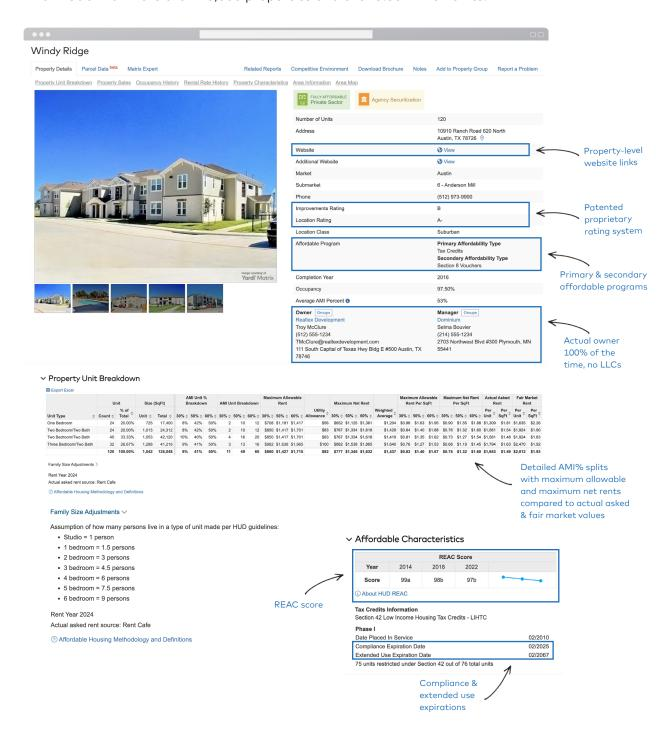
Our coverage encompasses 175 markets with over 26,000 affordable properties and 3.36 million units including the entire new supply pipeline, from prospective to planned to under construction.

View market coverage maps

Detailed Property Intelligence - Affordable

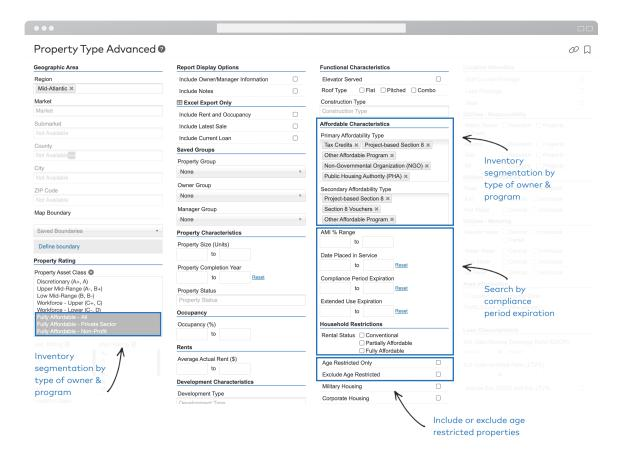
Easily view detailed property records and pierce the LLC for actual ownership contact information of the general partner.

Additionally, Matrix provides patented improvement and location ratings, unit mix, unit size, rent per unit, rent per square foot, occupancy and current property manager information for more than 26,000 properties and over 3.36 million units.



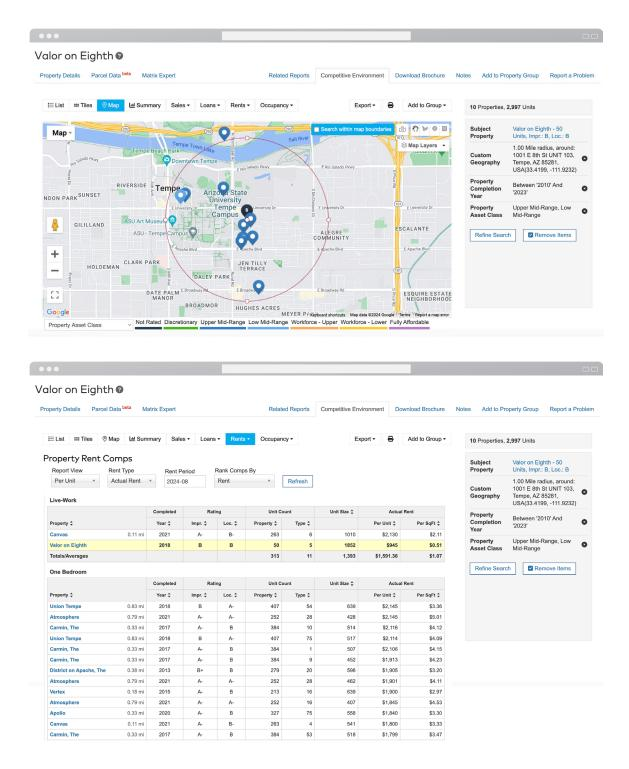
Affordable Segmentation

Search properties by primary and secondary affordabliity type, AMI% splits and compliance periods.



Competitive Analysis

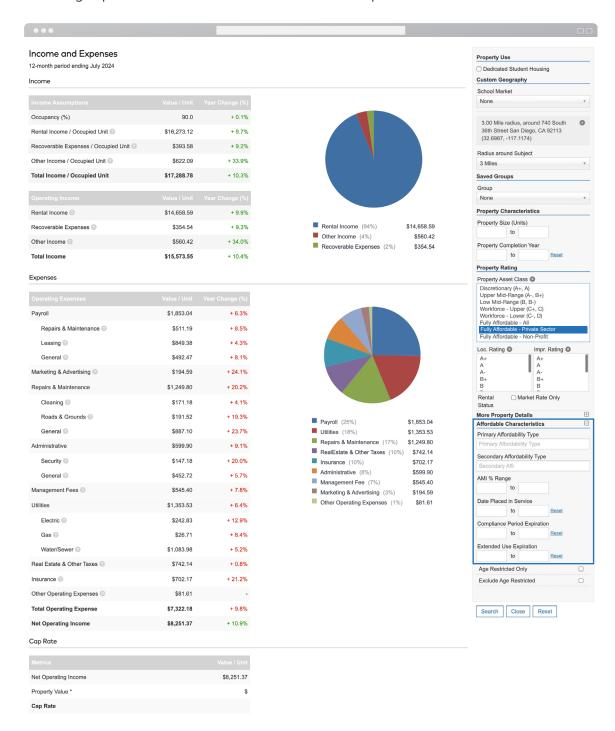
Easily compare your subject propety to its competitive set, whether looking to compare conventional assets or other affordable properties. Filters include property age, property size, property asset class as well as affordable characteristics.



Matrix Expert

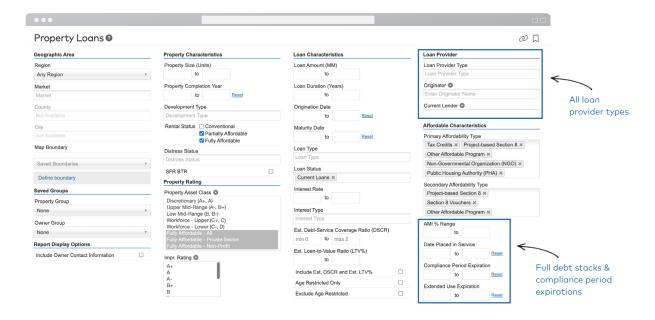
Utilizing aggregated and anonymized revenue and expense data from other Yardi platforms, we provide detailed comps for subject properties.

This cutting-edge service allows users to build full profit and loss statements including expense data to calculate standardized cap rates.



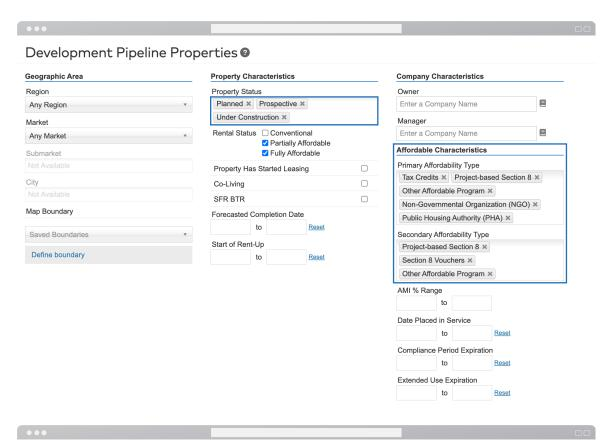
Loan Information

Using public records and direct contact with subject properties, Yardi Matrix tracks loan information for acquisition and refinancing opportunities across all loan types, including recent transaction data, purchase price, loan amounts, maturities, lenders, borrowers, and loan terms. A new addition to our multifamily database is estimated debt service coverage ratios (DSCR) and loan-to-value (LTV) ratios, calculated using Matrix Expert operating expense data and rent and occupancy data.

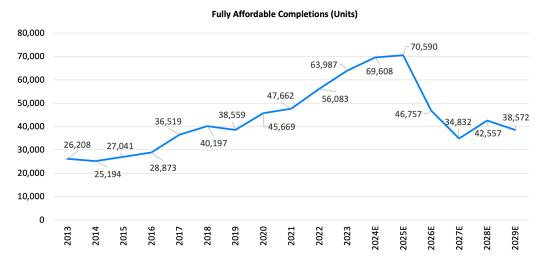


End-to-End Supply Pipeline

Pipeline stages plus lease ups, and monthly rent and absorption rates. We also forecast new supply deliveries out five years.

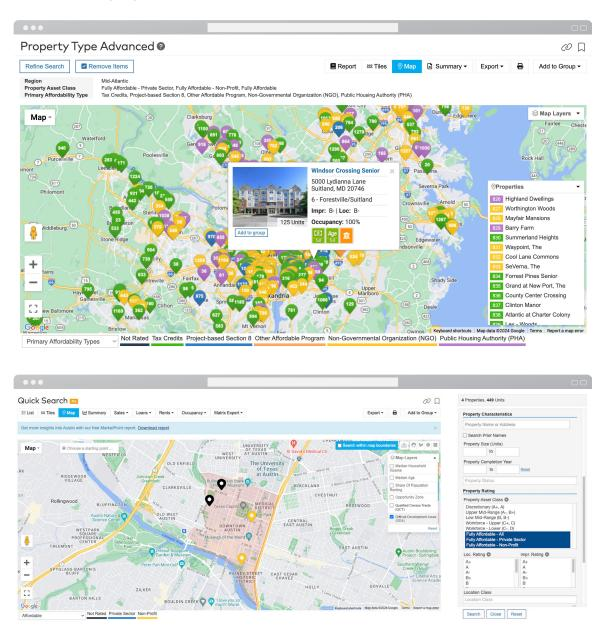


Deliveries for Fully Affordable Units Are Projected to Peak Next Year Before Significantly Dropping in the Years to Come, Unless Something Changes



Market & Submarket Composition

Utilize our patented location improvement ratings, various asset class, development statuses and more to see the current composition of a market or submarket. Also, you can search map layers for QCT and DDA.





About Yardi

Yardi develops and supports industry-leading investment and property management software for all types and sizes of real estate companies. Established in 1984, Yardi is based in Santa Barbara, Calif., and serves clients worldwide.

Disclaimer & Copyright Notice

YARDI SYSTEMS, INC. HAS ATTEMPTED TO ENSURE THE ACCURACY AND QUALITY OF THE CONTENT DESCRIBED IN THIS PRODUCT OR DOCUMENT; HOWEVER, IT IS PROVIDED ON AN "AS IS" BASIS WITHOUT WARRANTY OF ANY KIND. TO THE EXTENT PERMITTED BY APPLICABLE LAW, YARDI DISCLAIMS ALL IMPLIED WARRANTIES WITH RESPECT TO THIS DOCUMENT AND THE PROCEDURES AND TECHNIQUES IT DESCRIBES INCLUDING, WITHOUT LIMITATION, ANY IMPLIED WARRANTIES OF MERCHANTABILITY AND FITNESS FOR INTENDED PURPOSE, TITLE, NON-INFRINGEMENT, COURSE OF DEALING OR COURSE OF PERFORMANCE. YARDI MAKES NO WARRANTY THAT (i) THE INFORMATION AND MATERIAL HEREIN WILL MEET YOUR REQUIREMENTS, OR (ii) THE RESULTS THAT MAY BE OBTAINED FROM THE USE OF THE INFORMATION AND MATERIALS HEREIN WILL BE ACCURATE OR RELIABLE. YARDI, ITS SUPPLIERS OR ANY THIRD PARTY MENTIONED IN THIS PRODUCT OR DOCUMENT DISCLAIM AND, TO THE MAXIMUM EXTENT PERMITTED BY APPLICABLE LAW IN YOUR JURISDICTION, SHALL NOT BE LIABLE FOR, ANY TYPE OF DAMAGES RELATED TO THIS DOCUMENTATION OR ITS USE, OR PERFORMANCE OR NON-PERFORMANCE OF ANY SOFTWARE, HARDWARE, SERVICE, OR ANY THIRD PARTY PRODUCTS AND SERVICES INCLUDING WITHOUT LIMITATION ANY OF THE FOLLOWING DAMAGES: ANY DIRECT, INDIRECT, INCIDENTAL OR CONSEQUENTIAL, SPECIAL OR EXEMPLARY DAMAGES RESULTING FROM THE USE OF THIS DOCUMENT

This document, publication and/or presentation (collectively, "document") is protected by copyright, trademark and other intellectual property laws. Use of this document is subject to the terms and conditions of Yardi Systems, Inc. dba Yardi Matrix's Terms of Use or other agreement including, but not limited to, restrictions on its use, copying, disclosure, distribution and decompilation. No part of this document may be disclosed or reproduced in any form by any means without the prior written authorization of Yardi Systems, Inc. This document may contain proprietary information about software and service processes, algorithms, and data models which is confidential and constitutes trade secrets. This document is intended for utilization solely in connection with Yardi Matrix publications and for no other purpose. Yardi®, Yardi Systems, Inc., the Yardi Logo, Yardi Matrix, and the names of Yardi products and services are trademarks or registered trademarks of Yardi Systems, Inc. in the United States and may be protected as trademarks in other countries. All other product, service, or company names mentioned in this document are claimed as trademarks and trade names by their respective companies. © 2024 Yardi Systems, Inc. All Rights Reserved.