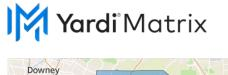
Corona

Mission Viejo

San Clemente

National



Anaheim

Huntington

Beach

Orange County

Lakewood

© 2022 Mapbox © OpenStreetMap

97%

96%

95%

2%

May-20

Aug-20

Nov-20

Feb-21

ng Beach

Yorba Linda

Irvine

Laguna Beach

Occupancy

Jeff Adler Vice President Jeff.Adler@yardi.com

Temescal

Valley.

Riverside

Lake Elsi

May-22

Feb-22

Nov-21



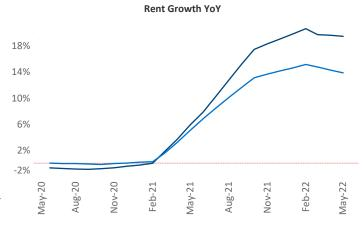
Liliana Malai Senior PPC Specialist Liliana.Malai@yardi.com Orange County May 2022

Orange County is the **24th** largest multifamily market with **211,151** completed units and **40,549** units in development, **8,859** of which have already broken ground.

New lease asking **rents** are at **\$2,685**, up **19.5%** ▲ from the previous year placing Orange County at **10th** overall in year-over-year rent growth.


Multifamily housing **demand** has been rising with **2,584** ▲ net units absorbed over the past twelve months. This is down -4,123 ▼ units from the previous year's gain of **6,707** ▲ absorbed units.

Employment in Orange County has grown by 4.6% ▲ over the past 12 months, while hourly wages have risen by 3.5% ▲ YoY to \$37.81 according to the *Bureau of Labor Statistics*.









May-21

Aug-21