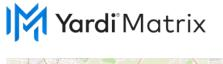
Corona

Mission Viejo

San Clemente

National



Anaheim

Huntington

Beach

Orange County

Yorba Linda

Irvine

Laguna Beach

Occupancy

Downey

Lakewood

© 2022 Mapbox © OpenStreetMap

97%

96%

95%

Apr-20

Jul-20

Oct-20

ng Beach

Jeff Adler Vice President Jeff.Adler@yardi.com

Temescal

Valley.

Riverside

Lake Elsi



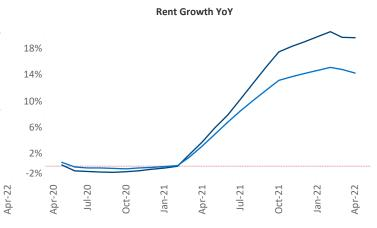
Liliana Malai Senior PPC Specialist Liliana.Malai@yardi.com Orange County April 2022

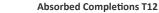
Orange County is the **24th** largest multifamily market with **210,936** completed units and **40,617** units in development, **8,678** of which have already broken ground.

New lease asking **rents** are at **\$2,654**, up **19.6%** ▲ from the previous year placing Orange County at **12th** overall in year-over-year rent growth.

Multifamily housing **demand** has been rising with **3,948** ▲ net units absorbed over the past twelve months. This is down -1,897 ▼ units from the previous year's gain of **5,845** ▲ absorbed units.

Employment in Orange County has grown by 5.0% ▲ over the past 12 months, while hourly wages have risen by 4.2% ▲ YoY to \$37.21 according to the *Bureau of Labor Statistics*.







Units Under Construction as % of Stock

Apr-21

Jul-21

Oct-21

Jan-22

Jan-21

